UHSAS in HIPPO

Al Cooper and Dave Rogers

HIPPO WORKSHOP 2011

Cooper and Rogers UHSAS in HIPPO

▲ 同 ▶ → ▲ 三

Instrument Description Instrument Problems

UHSAS: Ultra-High Sensitivity Aerosol Spectrometer (for reference)

Instrument Characteristics

Measurement: Particle size distribution, 0.076 – 1.0 μ m diameter

- Sizing: 100 channels, approx log spaced
- Sampling: Under-wing canister, internal air samples
- Method: Light scattering from individual particles
- Limitation: Maximum counting rate 3000/s (ca 4000 cm^{-3})
- Sample Rate: 10 Hz, sampling about 0.7 standard cm³/s
- Flow Control: Mass flow controller

Output: Ambient concentration (not at standard conditions)

Instrument Description Instrument Problems

Performance Problems

- $\textcircled{Omega}{0.5} Manufacturer (DMT) specs: \geq -40^{\circ}C \text{ and } <12 \text{ km altitude}$
 - high-altitude problems: noise in first channels or anomalously low values
 - effects not seen in HIPPO data
- 2 A new instrument; evolving:
 - HIPPO-1: Mostly usable but with special bins used
 - HIPPO-2: Not recoverable size distributions not archived some total-concentration measurements archived
 - HIPPO-3: data quality good (few brief problems, RF01)
- The main problem: Merger of four different size ranges
 - Ranges used to span six decades in scattering-signal strength: Two detectors with different sensitivities, two gain circuits each
 - Instrument selects the appropriate signal to use for sizing based on the pulse heights

Calibration by Polystyrene Latex Spheres (for reference)

- Several sizes are used spanning the size range of the instrument
- Theoretical arguments suggest (for particle diameter < 0.3 μm) signals should vary as the sixth power of the diameter, and calibrations confirm this:

 \Rightarrow the latex spheres determine one absolute calibration value

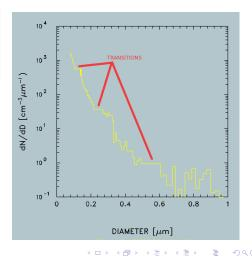
- Relative calibrations among the four ranges of the instrument are then set by using the ratio of signals measured for single particles in pairs of ranges to adjust the relative calibration of the two ranges
- The recommended procedure for the laboratory version of this instrument is to run a program periodically that adjusts the gains.
 - in HIPPO-1 and HIPPO-2, this was not possible
 - the result: drifts caused data anomalies at the transitions

HIPPO-1 HIPPO-3

HIPPO-1 Performance

Typical Measurements

- note the three transitions
- at large size: counting-statistics noise



HIPPO-1 HIPPO-3

HIPPO-1 Performance

Typical Measurements

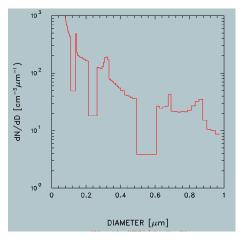
- note the three transitions
- at large size: counting-statistics noise

Problem Just Found

processing error in latest run:

- bins at gaps about 10% of correct values
- only affects summer 2010 processing

will be corrected



HIPPO-1 HIPPO-3

Changes for HIPPO-3

Probe Changes:

- Amplifiers replaced by ones less sensitive to temperature
- 2 Gain resistors changed to increase overlap among stages
- O PC board cleaned of residual solder flux
- Oetectors replaced

Controlling Laptop Installed

- data from probe split and sent both to aircraft-data recorder and to laptop
- laptop could adjust gains to achieve best agreement in overlap regions

Result: Much Improved Performance, HIPPO-3

HIPPO-1 HIPPO-3

Changes for HIPPO-3

Probe Changes:

- Amplifiers replaced by ones less sensitive to temperature
- ② Gain resistors changed to increase overlap among stages
- Operation of the second of
- Oetectors replaced

Controlling Laptop Installed

- data from probe split and sent both to aircraft-data recorder and to laptop
- laptop could adjust gains to achieve best agreement in overlap regions

Result: Much Improved Performance, HIPPO-3

HIPPO-1 HIPPO-3

Changes for HIPPO-3

Probe Changes:

- Amplifiers replaced by ones less sensitive to temperature
- ② Gain resistors changed to increase overlap among stages
- O PC board cleaned of residual solder flux
- Oetectors replaced

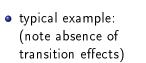
Controlling Laptop Installed

- data from probe split and sent both to aircraft-data recorder and to laptop
- laptop could adjust gains to achieve best agreement in overlap regions

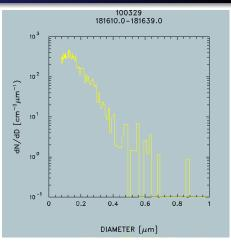
Result: Much Improved Performance, HIPPO-3

HIPPO-1 HIPPO-3

HIPPO-3 Performance



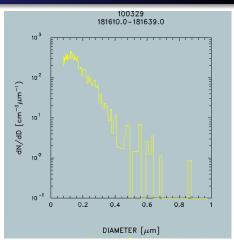
 More information in a note on the field catalog (Mar 2010) http://catalog.eol.ucar.edu/ hippo3/other /report.NCAR_G5.20100329 UHSAS_report html



HIPPO-1 HIPPO-3

HIPPO-3 Performance

- typical example: (note absence of transition effects)
- More information in a note on the field catalog (Mar 2010) http://catalog.eol.ucar.edu/ hippo3/other /report.NCAR_G5.20100329 .UHSAS report.html



PLANS

HIPPO-4 and HIPPO-5

Plan to operate as in HIPPO-3

Continue to Address Problems

- will correct HIPPO-1 archive
- altitude limitation is a remaining concern (but probably not for HIPPO)

▲ 同 ▶ ▲ 三