
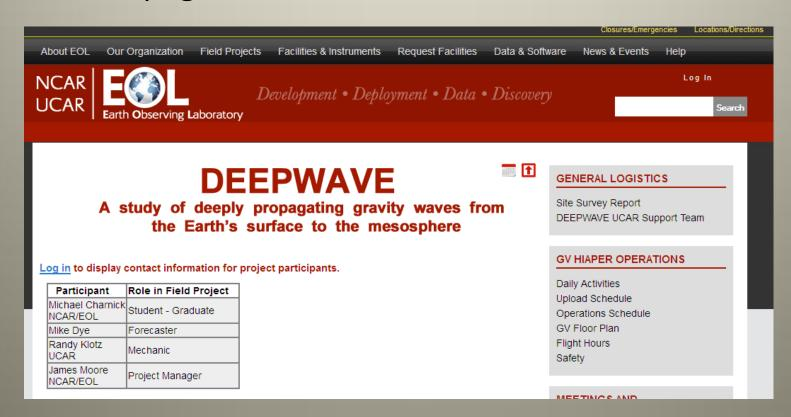
Link to participants page found at bottom of the DEEPWAVE EOL homepage

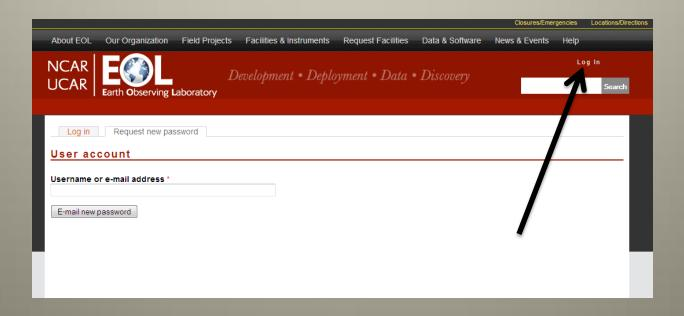
https://www.eol.ucar.edu/ node/461/project_participants



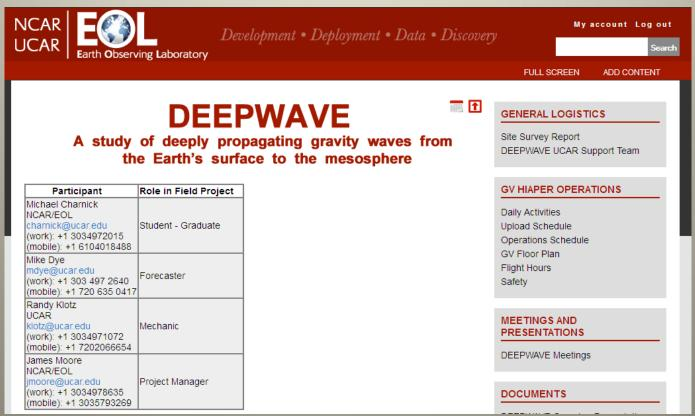
- From this page, you can view participant names and organizations, as well as role and (coming soon) dates of participation.
- This is an example of what is visible to the public on this page.



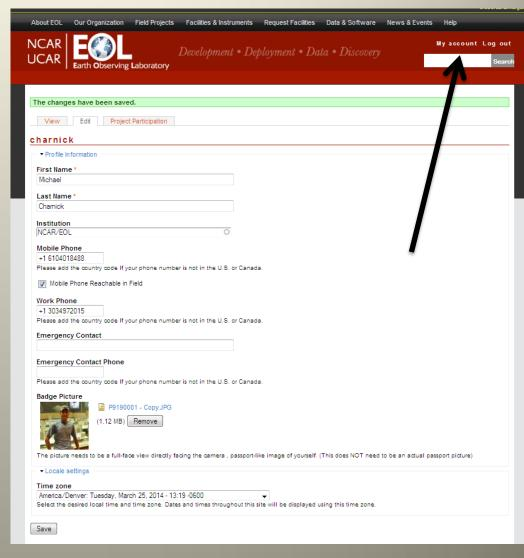
- Non-UCAR project participants will have a EOL website account created for them.
- NCAR PIs will require a list of all Non-UCAR personnel that require a new website account.
- This will enable the ability to log on and customize a participant profile.
- Non-UCAR personnel who have had a EOL profile created in past projects (CONTRAST, etc) will need to re-set their password, via the below site
- https://www.eol.ucar.edu/user/password



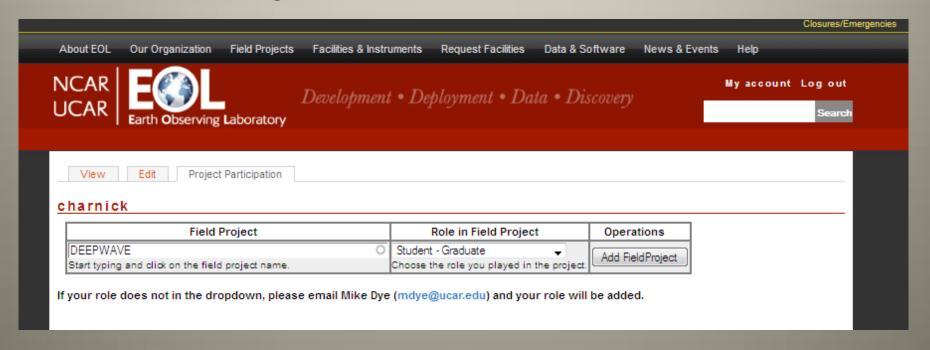
- Once an EOL profile is created, non-UCAR personnel may log on.
- For users who are logged on, the participant contact list has expanded information (e-mail, phone contact) that the public can not see:



- By clicking on "My Account" and the "Edit" tab, users can customize their profile, adding names, phone, emergency contact, and the picture that will be used on their Badge during DEEPWAVE.
- International participants must enter their telephone country code if outside the US/Canada.



- The Project Participation tab allows users to manually type the name of the project (DEEPWAVE) and select their role in the project for display in their profile.
- An additional "Project Arrival/Departure" selection area will be added as well.
 - Easy way to share field work dates amongst participants for scheduling.



- To individuals with EOL internal access, the participant contact list will show the full suite of information.
- Here, NCAR PIs can access badge photos for use.

